

OEM ODM 2KWH 5KWH 10KWH Rack Mounted Lithium Battery For **Commercial Industrial**

UN38.3, MSDS, UL, CB, BIS, PSE, GB4943.1

safety standard, CE, FCC, ROHS, battery UN38.3, MSDS, UL, CB, BIS, PSE

Basic Information

• Place of Origin:

XWELL

XWELL • Brand Name:

China

7-10 working days

5000 pcs per month

MoneyGram

- Certification:
- XW-1024W-1 Model Number: 1 pcs
- Minimum Order Quantity: Carton
- Packaging Details:
- Delivery Time:
- Payment Terms: L/C, D/A, D/P, T/T, Western Union,
- Supply Ability:



Product Specification

	10KWH Rack Mounted Lithium Battery, Commercial Industrial Rack Mounted Lithium Battery
 Highlight: 	5KWH Rack Mounted Lithium Battery,
Cycle Life:	>6000 Cycles(80%DOD)
Communication Interface:	RS485, RS232, CAN
• Discharge Cut-off Voltage:	42.5V
 Max Charge Current: 	50A
 Discharge Current: 	50A
 Nominal Energy: 	2-10 Kwh
• Standard Charge Voltage:	51.2V
 Nominal Capacity: 	200Ah
 Nominal Voltage: 	48V

OEM ODM 2KWH 5KWH 10KWH Rack Mounted Lithium Battery For Commercial Industrial

Rackmount Lithium Battery Structure and Characteristics

The Rack-Mounted Battery Series features a modular design that allows for flexible combinations of battery capacity. The series offers battery capacities of 2.5kWh, 5kWh and 10kWh to meet different energy needs. The series features A-grade lithium iron phosphate cells with a cycle life of over 3000 times, built-in BMS forsafety protection, and supports RS485/RS232/CAN communication protocols. The series is also compatible with various energy storage inverters on the market, providing stable energy storage and output.

Rackmount Lithium Battery Features

High Energy Density: Having excellent energy density means that it can store more power under the same volume and weight to meet long time and high intensity power demand. Features

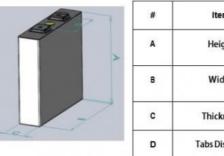
Long cycle life: After careful design and optimization, this product has a charge/discharge cycle life of up to thousands of times, which greatly reduces the frequency of battery replacement and maintenance costs.

Fast charging: Supporting fast charging technology, the battery can be fully charged in a short time, which greatly improves the usage efficiency.

Rackmount Lithium Battery Specification

Model	51.2V50Ah	51.2V100Ah	51.2V200Ah	
Nominal voltage	51.2V			
Nominal capacity (kwh)	2.56	5.12	10.24	
Cell type	LiFePO4			
Standard charge voltage	54.6V(adjustable)			
Max charge current		50A		
Discharge cut-off voltage	42.5V(adjustable)			
Max discharge current	50A			
Display		LCD(Optional)		
Communication interface		CAN/RS485/RS23	2	
Cycle life	>6000 Cycles (80%DOD)			
Charge temperature range	0~45°C			
Discharge temperature range	-20~60°C			
Color	Black			
Dimension (mm)	442x410x133 3U	442x410x177 4U	550x442x220 5U	
Weight	About 35Kg	About 42Kg	About 84Kg	
Installation method	Rack Mount			

Cell Specification of Rackmount Lithium Battery




#	Item	Parameter
A	Height	119±1.0 mm
в	Width	160±1.0 mm
с	Thickness	< 50 mm
D	Tabs Distance	97±0.5 mm

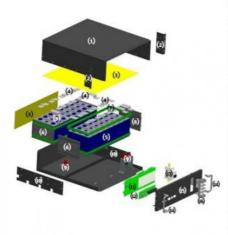
Operation Pannel of Rackmount Lithium Battery

	Ĩ	LiFePO4 Battery			•
)	ي				
		ຍ(ຄ)(ຽ) (ຄ) (ຄ) (ຄ) (ຄ) (ຄ) Eunction	#	Item	(a) (a) Eunction
#	Item) (ຄ) (7) (ສ) (ອ) (ອ) (ຊ) (ຊ) Function mount in 19 inch cabinet or anti-seismic rake	#	Item SOC Indicator	Function
#		Function mount in 19 inch cabinet or anti-seismic rake	(8)	SOC Indicator	Function Indicate battery capacity percentage
# (1) (2)	Item Case Hanger	Function	(8) (9)		Function
# (1) (2) (3)	Item Case Hanger Handie	Function mount in 19 inch cabinet or anti-seismic rake easy to handle, move and install	(8)	SOC Indicator Dry Contact	Function indicate battery capacity percentage remote on/off control by signal wires
	Item Case Hanger Handle Reset Switch	Function mount in 19 inch cabinet or anti-seismic rake easy to handle, move and install restart and wake up the battery	(8) (9) (0)	SOC Indicator Dry Contact Comm. Port	Function Indicate battery capacity percentage remote on/off control by signal wires RS485+RS232
# (1) (2) (3) (4)	Item Case Hanger Handle Reset Switch On/Off Indicator Working	Function mount in 19 inch cabinet or anti-seismic rake easy to handle, move and install restart and wake up the battery turn on/off green and indicate battery on/off	(e) (9) (1)	SOC Indicator Dry Contact Comm. Port Comm. Port	Function Indicate battery capacity percentage remote on/off control by signal wires RS485+RS232 RS232

Size of Rackmount Lithium Battery



Structure of Rackmount Lithium Battery



#	Item	Material
(1)	Case Cover	SPCC
(2)	Case Hanger	SPCC
(3)	Insulation Sheet	Ethoxyline
(4)	Bus-Bar	Aluminum Alloy
(5)	Battery Cell	LFP, Aluminum Shell
(6)	Module Side Plate	ABS / PC
(7)	Cell Binding Loop	Plastic Steel
(8)	Case Bottom	SPCC
(9)	Insulating Wiring Terminal	Bakelite
(10)	Side Plate Combination Board	SPCC
(11)	BMS	PCB
(12)	Commination Board	PCB
(13)	DC Switch	1
(14)	Handle	Sherardized SPCC
(15)	Case Front Cover	SPCC
(16)	Terminal Bar (+ & -)	1

Application of Rackmount Lithium Battery





Data Center



Telecom Base



C&I Park



Medical Equipment

FAQ

1. Is the battery used in the battery pack grade A? Yes, we only use Grade A and Brand new cells inside.

2.Do you test and match the battery before installing the battery pack? Yes, every cell will be tested capacity, IR, voltage to surely match Voltage:The deviation less than 0.01V Resistance:The deviation less than 0.1m Ω Capacity: Same capacity matched

3. How do I store my batteries?

When the product is not in use for a long time, it should be stored in a dry, clean and well-ventilated warehouse at 10°C 35°C, avoiding inflammable and explosive materials; the battery pack should be charged and maintained regularly every three months to ensure that the battery best performance state.

4.What is the cycle life of the battery? 6000 cycle life @ 80% DOD

5.What's the warranty of your 48V/51.2V battery pack? 5 years warranty, if there is broken item under quality problem within warranty time, we will offer free replacements or refund, up to your needs

6.Do your batteries support series or parallel connection? Our 48V battery packs support up to 15pcs in parallel, if you need series connection, please contact our sales staff



XWELL GUANGDONG XWELL TECHNOLOGY CO., LTD.

Room 322, Building 3, No. 801, Qiaoxing Avenue, Xiaoluo Village, Shatou Street, Panyu District, Guangzhou, China